

MarketWatch Outlook 2023: Is hibernation over?

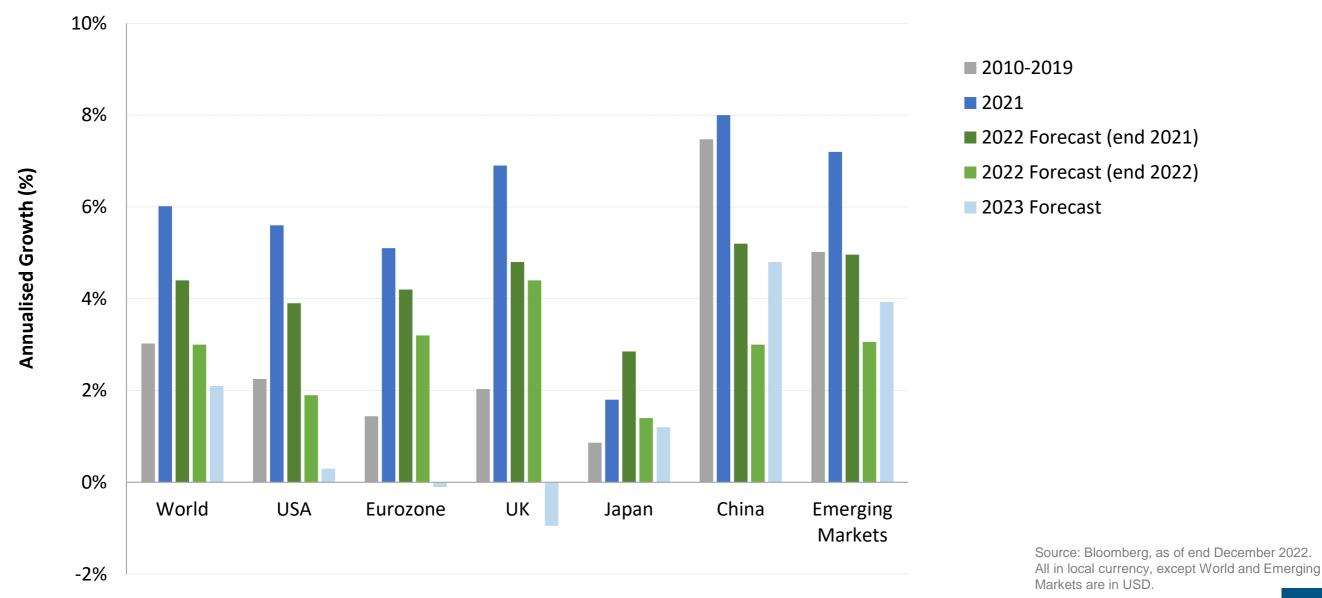


WARNING: Forecasts are not a reliable indicator of future performance.

WARNING: The information in this communication is not a recommendation or investment research. It does not purport to be financial advice and does not take into account the investment objectives, knowledge and experience or financial situation of any particular person. There is no guarantee that a financial or investment plan will meet its objectives. You should speak to your advisor, in the context of your own personal circumstances, prior to making any financial or investment decision.

J & E Davy Unlimited Company, trading as Davy and Davy Private Clients, is regulated by the Central Bank of Ireland. J & E Davy (UK) Limited, trading as Davy Private Clients UK, is authorised and regulated by the Financial Conduct Authority. Davy is a Davy Group company and also a member of the Bank of Ireland Group.

Global Growth Outlook – Consensus forecasts now too pessimistic?

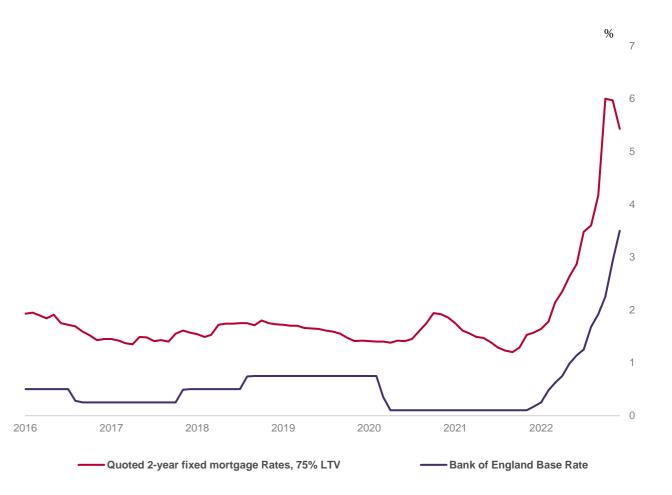


WARNING: Forecasts are not reliable indicators of future results.

United Kingdom: Don't talk about the Brexit

- Consensus forecast for UK to have weakest GDP (-1%) and strongest CPI inflation (7.2%) in the G7 in 2023
- House prices now expected to fall 5-10% after surge in mortgage rates following the '*mini-budget*'
- Budget deficit of £177bn, or 7% of GDP expected, austerity measures put off until after next election
- The UK's export performance has lagged behind the rest of the G7 since exit from EU single market
- Progress on Northern Ireland protocol could herald better relations with EU, improved trade deal?

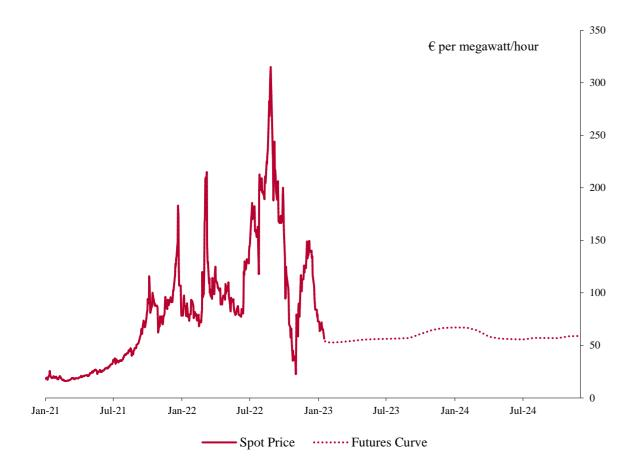
UK mortgage rates surged during the Autumn



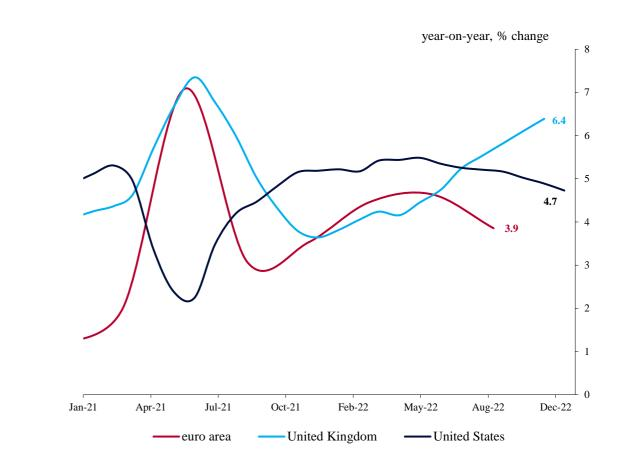
Source: Refinitiv; GDP: Gross Domestic Product; CPI: Consumer Price Index

Finally, some good news on inflation?

European Natural Gas Futures Curve



Pay pressures will be key focus for Central Banks

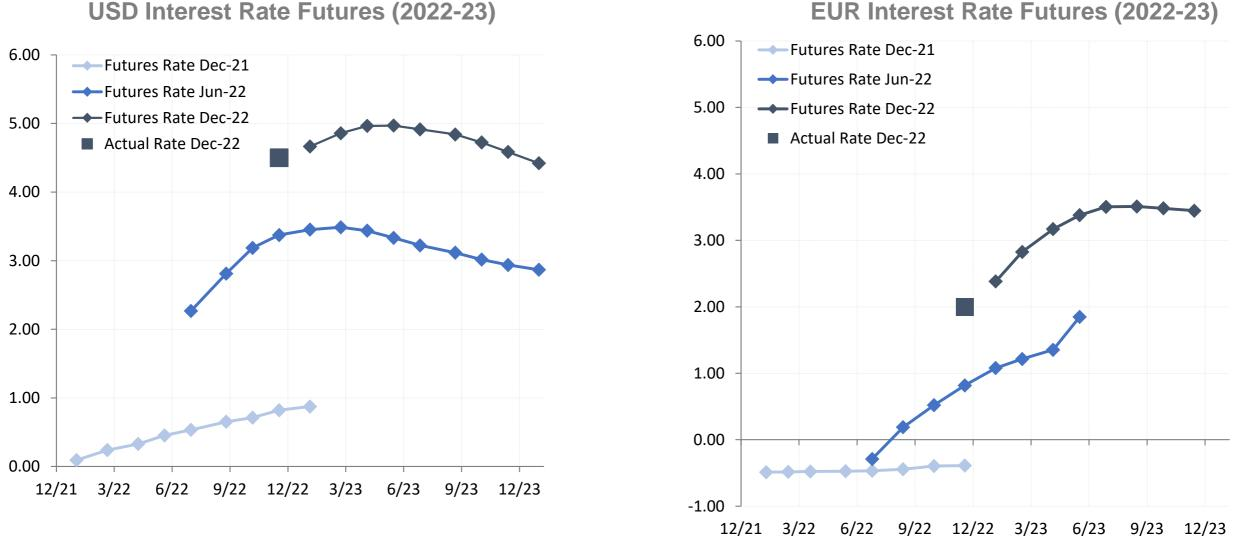


Source: Refinitiv

Source: EuroStat, as of December 2022.

WARNING: Forecasts are not reliable indicators of future results.

How Far Will Interest Rates Go?



USD Interest Rate Futures (2022-23)

Source: Bloomberg, as of end December 2022. Each dot represents a central bank meeting date.

WARNING: Past performance is not a reliable guide to future performance. The value of your investment may go down as well as up. Returns on investments may increase or decrease as a result of currency fluctuations. Forecasts are not reliable indicators of future results.

Stock Market Recoveries Post Declines

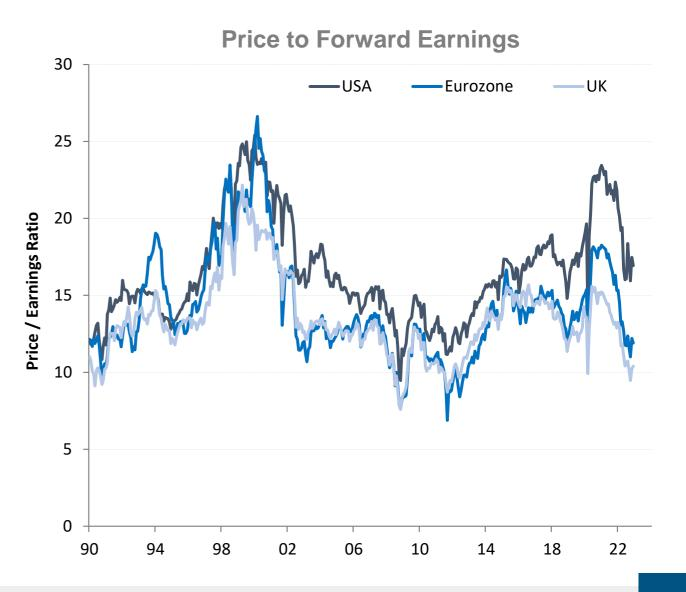
25% Market Declines		nes	Cumulative Real Total Return – Post 25% Decline			
Market Peak Date	25% Decline Date	Overall Eventual Decline	1 year	3 year	5 year	10 year
May-46	Oct-46	-27%	-5%	12%	72%	312%
Dec-61	Jun-62	-28%	33%	64%	83%	101%
Nov-68	Apr-70	-36%	28%	30%	-7%	-5%
Jan-73	Apr-74	-48%	-9%	-2%	-3%	33%
Nov-80	Aug-82	-27%	57%	86%	218%	305%
Aug-87	Oct-87	-34%	22%	35%	78%	305%
Mar-00	Mar-01	-49%	1%	-4%	9%	9%
Oct-07	Sep-08	-57%	-4%	9%	54%	169%
Feb-20	Mar-20	-34%	59%	49%		
Jan-22	Oct-22	-25%			-	
Median Real Total Return (post 25% decline)		22%	30%	63%	135%	

Source: Shiller, Davy, as of December 2022. All in USD. Real means net of inflation.

WARNING: Past performance is not a reliable guide to future performance. The value of your investment may go down as well as up. Returns on investments may increase or decrease as a result of currency fluctuations. Forecasts are not reliable indicators of future results.

Current Stock Market Valuations

	Price to Forward Earnings		Price to Trailing 10yr Earnings	
	Multiple	Percentile since 1990	Multiple	Percentile since 1990
World	14.0	27%	21.0	33%
USA	16.9	63%	30.7	75%
Eurozone	11.9	23%	17.4	36%
UK	10.4	12%	17.7	42%
Emerging Markets	11.5	26%	15.0	36%

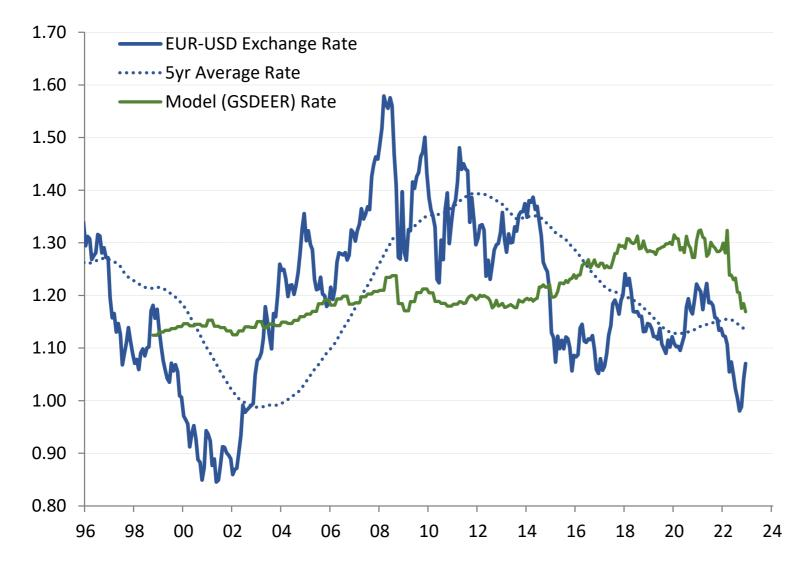


Source: DataStream, as of December 2022.

All in local currency, except Emerging Markets are in USD.

WARNING: Past performance is not a reliable guide to future performance. The value of your investment may go down as well as up. Returns on investments may increase or decrease as a result of currency fluctuations. Forecasts are not reliable indicators of future results.

US Dollar Strength To Fade



 EUR is undervalued vs. USD relative to theoretical models and its own history.

Source: Bloomberg, as of December 2022. GSDEER is Goldman Sachs Dynamic Equilibrium Exchange Rate.

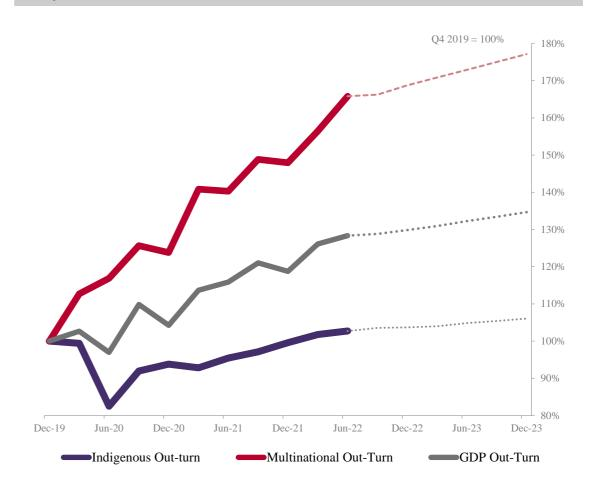
WARNING: Past performance is not a reliable guide to future performance. The value of your investment may go down as well as up. Returns on investments may increase or decrease as a result of currency fluctuations. Forecasts are not reliable indicators of future results.

Ireland's economy still likely to outperform peers

Davy Irish Economic Forecasts

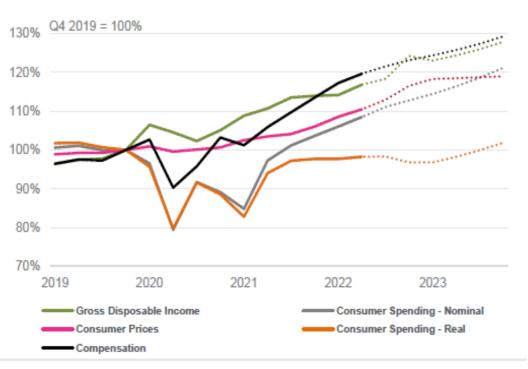
	2021	2022	2023
Consumer spending	4.6	5.5	1.8
Government expenditure	6.5	0.3	3.0
Investment	-39.0	-8.7	-4.7
Building & construction	-3.2	14.6	-0.2
Machinery & equipment (core)	37.0	25.0	-5.0
Exports	14.1	13.1	7.0
Imports	-8.3	8.7	5.9
GDP	13.6	9.4	3.5
Multinational sector	20.7	13.7	5.9
Indigenous sector	4.7	7.0	2.1
Government balance, % GDP	-1.7	0.8	1.7
Government debt, % GDP	55.3	45.6	42.2
Employment growth	6.0	7.0	1.1
Unemployment rate	6.3	4.4	4.8

Davy Irish Economic Forecasts



Consumer hit by fresh energy price hikes

- A real wage squeeze has already been underway over the past 12 months, with broadly flat real consumption below pre-pandemic levels
- From October 1st the latest round of energy price hikes take effect, pushing average household bill above €4,000.
- We expect consumer spending will grow by 1.8% in calendar year 2023, to just above pre-pandemic levels by end-2023



Davy Forecasts for Household Income and Spending

Davy Forecasts for Household Incomes and Spending

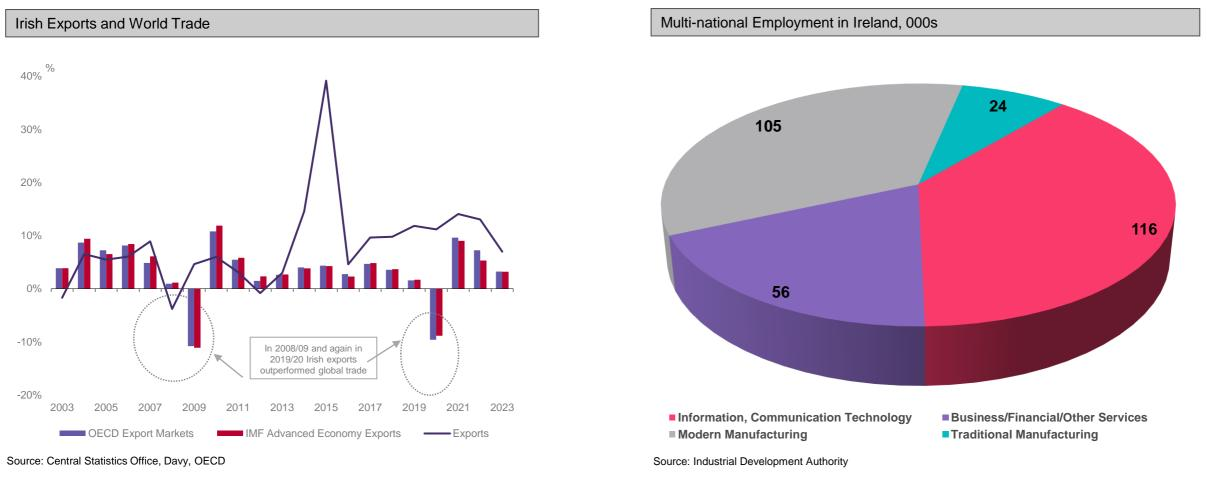
	2021	2022	2023
Compensation	9.8%	11.9%	5.2%
Gross disposable income	6.8%	5.9%	5.8%
Savings ratio	24.7	19.4	18.3
Nominal spending	8.5%	13.3%	7.4%
Consumer expenditure deflator	3.7%	7.8%	5.8%
Real spending	4.4%	5.5%	1.8%

Source: Central Statistics Office, Davy

Source: Central Statistics Office, Davy

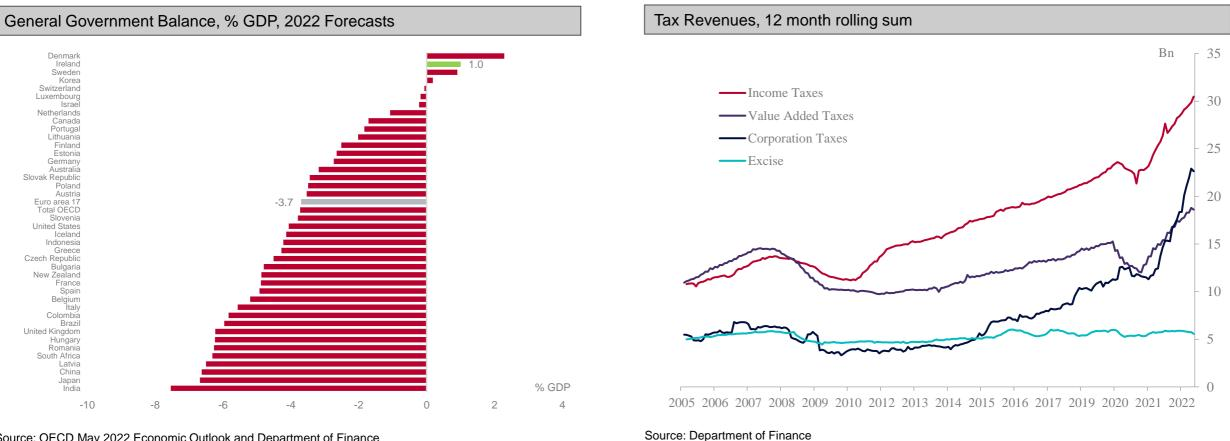
Export sector is defensive and has outperformed in global downturns

- Irish exports grew by 17% in 2021, split between €282bn of goods and €285bn of services an unusually high share for services sector
- Ireland is specialised in agri-food, pharmaceuticals, information technology services but lacks cyclical capital goods producing sector (e.g. auto-makers)
- The Industrial Development Authority reported employment in multinational firms grew by 9% in 2022 to 301,500.



The public finances are in rude health, but reliant on buoyant corporation taxes

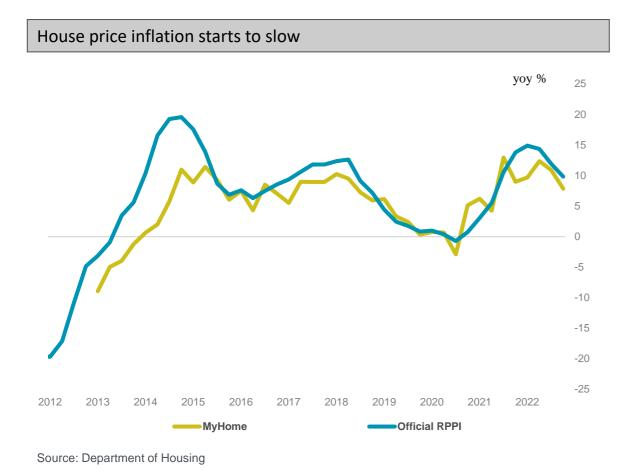
- A €6.7bn package (1.6% of GDP) planned for 2023; €1bn tax cuts, €2.7bn spending aimed at cost of living, €3bn to maintain existing public services / commitments
- Core government spending set to rise by 6.5% in 2023, above self-imposed 5% 'rule'.
- An additional €4bn package to support household incomes and businesses, as energy prices surge ٠

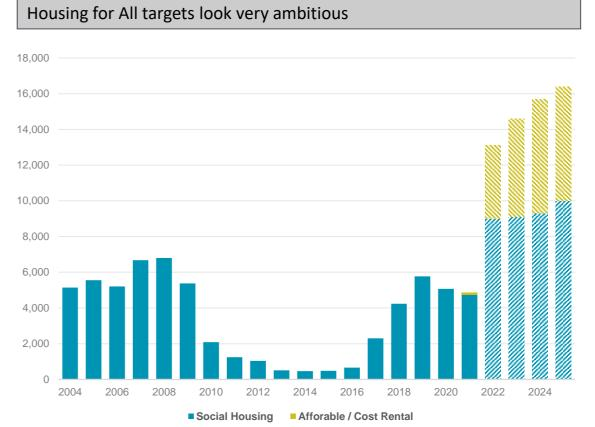


Source: OECD May 2022 Economic Outlook and Department of Finance

Housing still an intractable issue

Build cost inflation, rising funding costs and viability fresh headwinds to housing supply





Source: Department of Finance

Key Points

Global outlook

- Consensus for a difficult year in 2023 as real income squeeze and higher interest rates drag on growth
- Some signs of dis-inflationary pressure, tough talk from Central Bank's may dissipate as the year progresses
- UK expected to be an outlier, with Brexit still holding the economy back

Ireland – still likely to out-perform

- Favourable demographics, attractiveness to FDI and defensive export sector underpinning Ireland's strong performance
- Irish government under pressure to meet growing demand for public services and infrastructure
- Housing market has become a key bottleneck and political issue



Thank you.

J & E Davy Unlimited Company, J & E Davy (UK) Limited, Davy Corporate Finance Unlimited Company and Davy Securities Unlimited Company are part of the Davy Group of companies. J & E Davy Unlimited Company, trading as Davy, Davy Private Clients, Davy Capital Markets, Davy Select, Davy Institutional Consulting, Davy Real Estate and Davy Research, is regulated by the Central Bank of Ireland. J & E Davy (UK) Limited, trading as Davy Private Clients UK, Davy UK and Davy Capital Markets UK, is authorised and regulated by the Financial Conduct Authority. Davy Corporate Finance Unlimited Company is regulated by the Central Bank of Ireland. Davy Securities Unlimited Company is regulated by the Central Bank of Ireland. Davy Securities Unlimited Company is a member of FINRA and SIPC. Davy Group is a member of the Bank of Ireland Group.

